

INSTALLATION GUIDE FOR WLN1620MBKW and WLN1620MBKW



SAFETY INFORMATION

Released Date: 2022-02-16

Wattage

35W

35W

120Vac, 60Hz

Model No

WLN1620MBKW

WLN1620MBKG

Please read and understand this entire manual before attempting to assemble, install or operate the product.

WARNING

 RISK OF ELECTRIC SHOCK - Before beginning installation, turn off electricity at the circuit breaker box or the main fuse box.

CAUTION

- For your safety, read instructions completely before beginning installation.
- If in doubt about electrical installation, consult a licensed electrician.

TOOLS REQUIRED













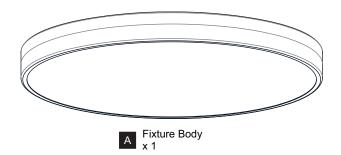
Ratings

CARE AND MAINTENANCE

Wipe clean using soft, dry cloth or static duster. Always avoid using harsh chemicals and abrasives to clean fixture as they may damage
the finish.

If you need further assistance call Quoizel Customer Care at 1-800-645-3184 (9:00am - 5:00pm EST), or visit us on-line at www.quoizel.com.

PACKAGE CONTENTS



MOUNTING HARDWARE

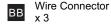












CC Outlet Box Screw

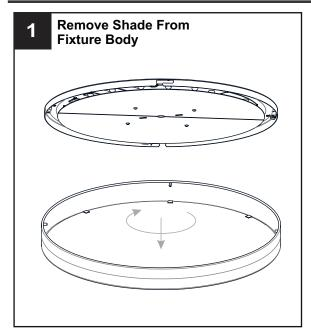
Mounting Screw

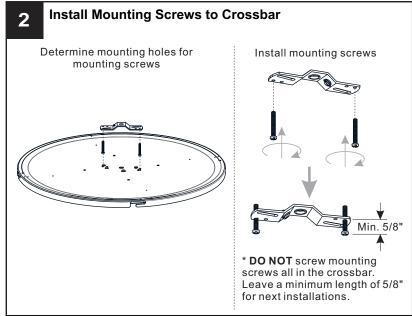


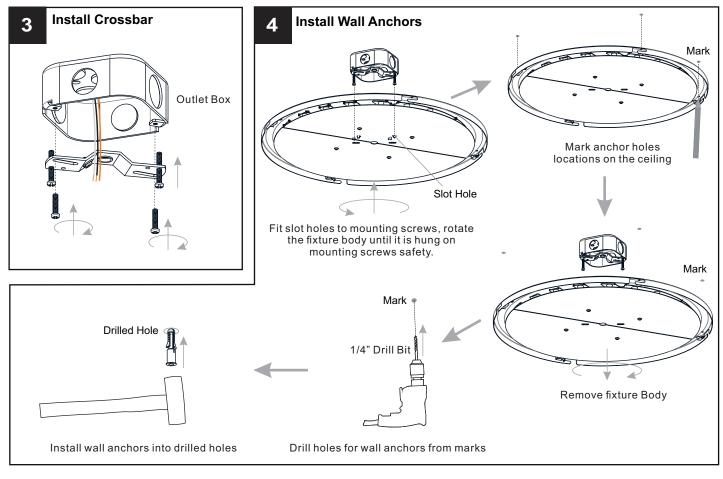
Wall Anchor

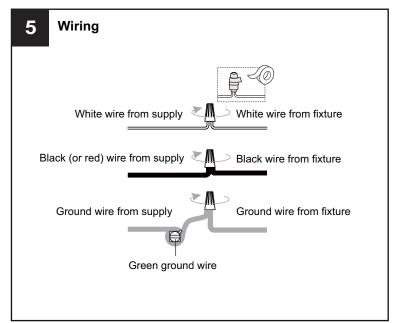


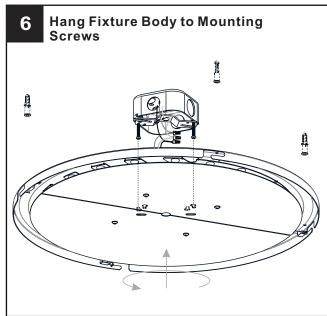
FF Screw

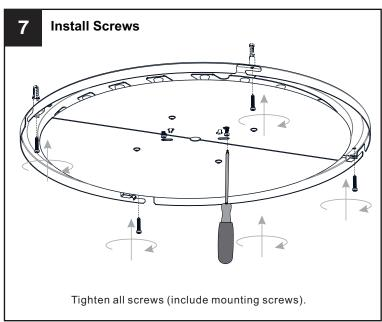


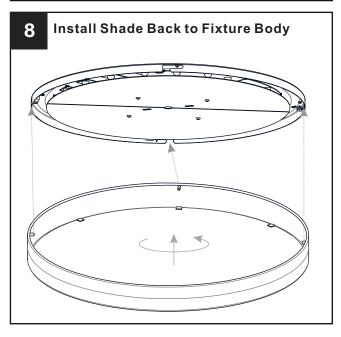












Your installation is now complete! Restore electricity and save this sheet for future reference.