

INSTALLATION GUIDE FOR WLN1611MBKW,WLN1611MBKG, WLN1615MBKW and WLN1615MBKG



SAFETY INFORMATION

Released Date: 2022-02-16

Wattage

16W

16W

30W

30W

120Vac, 60Hz

Ratings

Model No

WLN1611MBKW

WLN1611MBKG

WLN1615MBKW

WLN1615MBKG

Please read and understand this entire manual before attempting to assemble, install or operate the product.

WARNING

 RISK OF ELECTRIC SHOCK - Before beginning installation, turn off electricity at the circuit breaker box or the main fuse box.

CAUTION

- For your safety, read instructions completely before beginning installation.
- If in doubt about electrical installation, consult a licensed electrician.

TOOLS REQUIRED

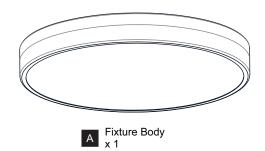


CARE AND MAINTENANCE

 Wipe clean using soft, dry cloth or static duster. Always avoid using harsh chemicals and abrasives to clean fixture as they may damage the finish.

If you need further assistance call Quoizel Customer Care at 1-800-645-3184 (9:00am - 5:00pm EST), or visit us on-line at www.quoizel.com.

PACKAGE CONTENTS



MOUNTING HARDWARE



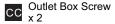






Wire Connector x 3







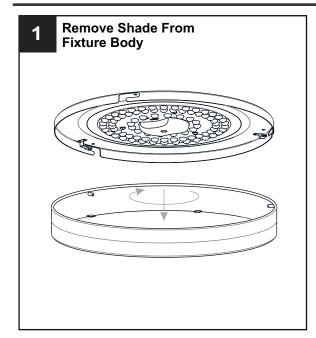
Mounting Screw

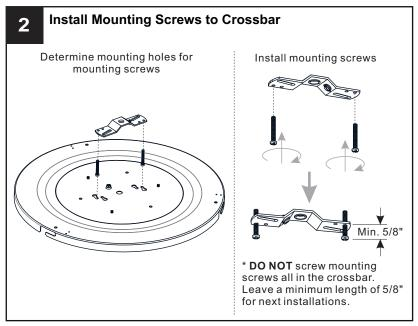


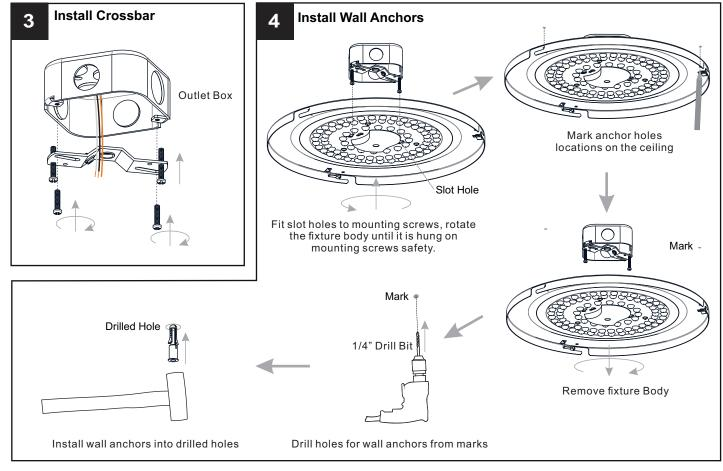
Wall Anchor

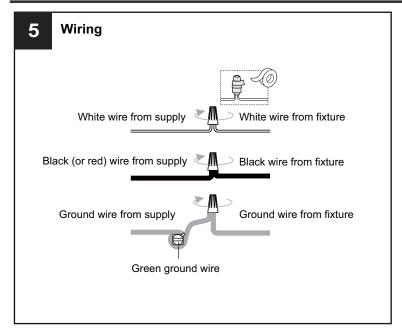


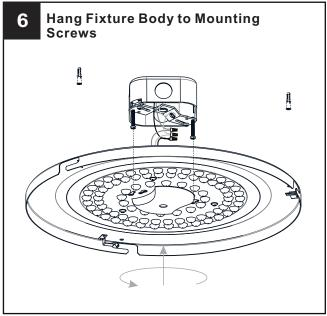
Screw

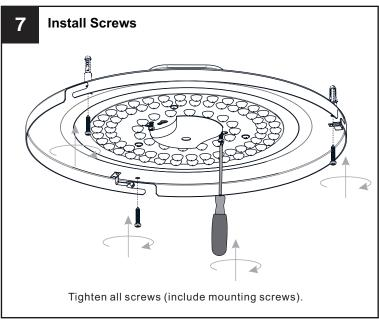


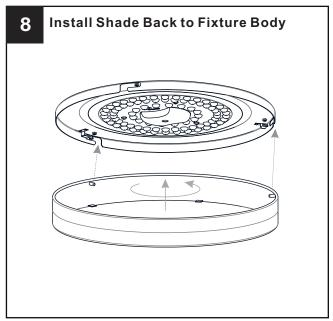












Your installation is now complete! Restore electricity and save this sheet for future reference.