


Installation Guide For Styles QF1715BN, QF1715EK and QF1715WT

Tools Required





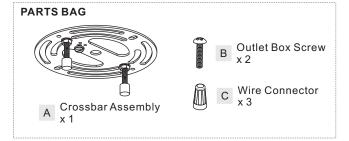
Turn off the electricity at the circuit breaker before installation. Consult a licensed electrician if in doubt about installation.

Turn off power to the fixture and allow the bulbs to cool before replacing.



Preparation: Identify and inspect all parts before beginning the installation.

Missing or damaged parts? Contact your original place of purchase.



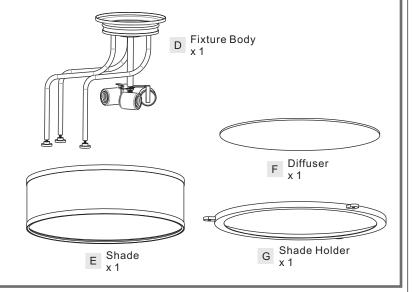
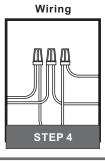


Table of Contents



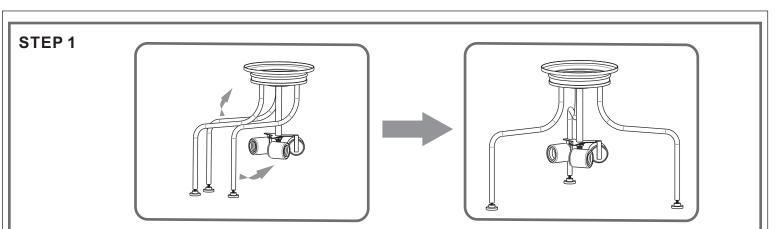


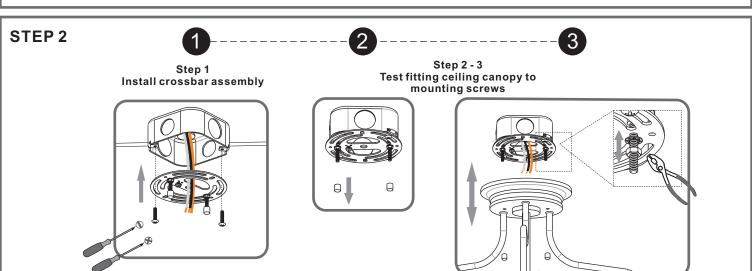


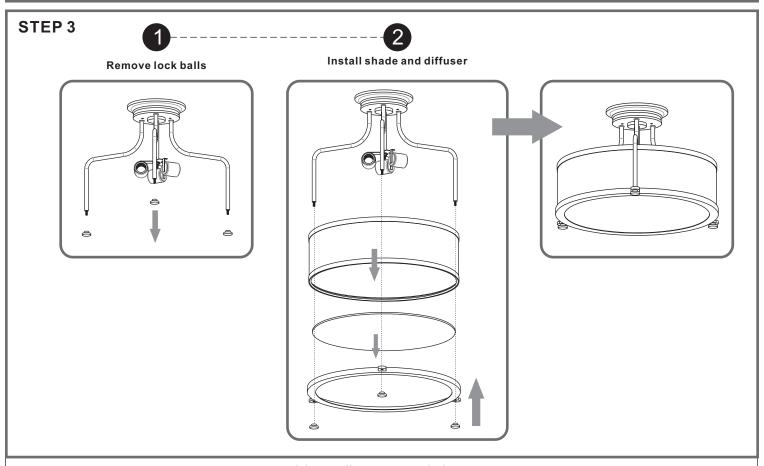












©2020 QuoizelInc.

visit us on-line at www.quoizel.com

Released Date: 2020-01-10

