

INSTALLATION GUIDE FOR PNT8306MBK and PNT8406MBK



SAFETY INFORMATION

Released Date: 2021-08-23

Please read and understand this entire manual before attempting to assemble, install or operate the product.

WARNING

RISK OF ELECTRIC SHOCK - Before beginning installation, turn off electricity at the circuit breaker box or the main fuse box.

- For your safety, read instructions completely before beginning installation.
- If in doubt about electrical installation, consult a licensed electrician.

TOOLS REQUIRED









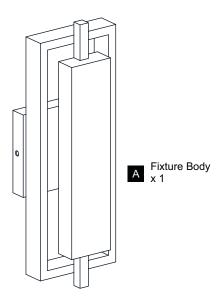
Ratings	120Vac, 60Hz	
	Model No.	Wattage
	PNT8306MBK	12W
	PNT8406MBK	12W

CARE AND MAINTENANCE

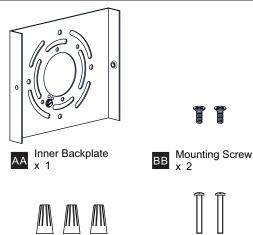
Wipe clean using soft, dry cloth or static duster. Always avoid using harsh chemicals and abrasives to clean fixture as they may damage the finish.

If you need further assistance call Quoizel Customer Care at 1-800-645-3184 (9:00am - 5:00pm EST), or visit us on-line at www.quoizel.com.

PACKAGE CONTENTS



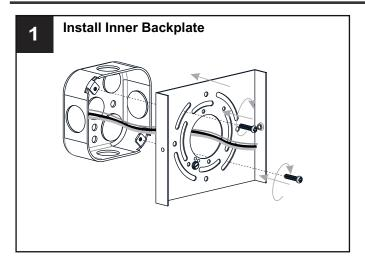
MOUNTING HARDWARE

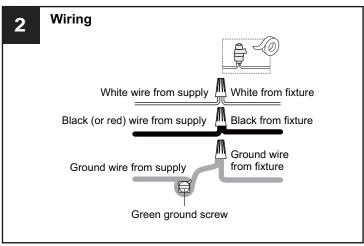


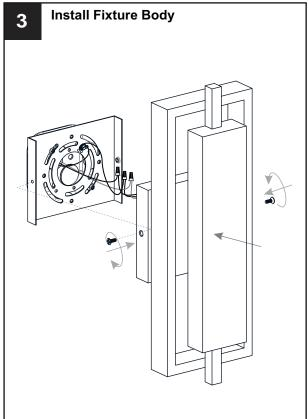
Wire Connector

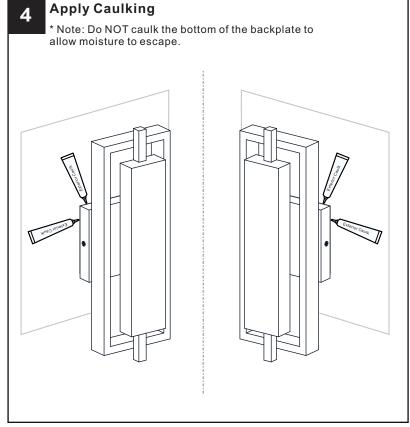


Outlet Box Screw









Your installation is now complete! Restore electricity and save this sheet for future reference.