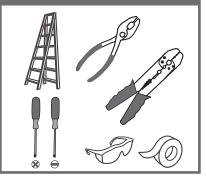


Installation Guide For Styles PCSQ8532C and PCSQ8532MBK

Tools Required



Light Source

53W

$oldsymbol{\Delta}$ Warnings and Cautions

Turn off the electricity at the circuit breaker before installation. Consult a licensed electrician if in doubt about installation.

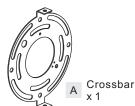
Turn off power to the fixture and allow the bulbs to cool before replacing.

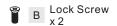
Package Contents

Preparation: Identify and inspect all parts before beginning the installation.

Missing or damaged parts? Contact your original place of purchase.









Outlet Box Screw x 2



D Wire Connector х3

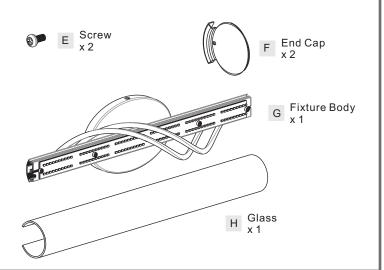


Table of **Contents**

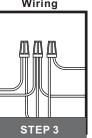
Glass, End Cap &Fixture Body







Wiring



Fixture Body



