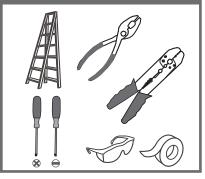


Installation Guide For Styles PCSQ8519C and PCSQ8519MBK

Tools Required



Light Source

20W

$oldsymbol{\Delta}$ Warnings and Cautions

Turn off the electricity at the circuit breaker before installation. Consult a licensed electrician if in doubt about installation.

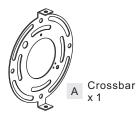
Turn off power to the fixture and allow the bulbs to cool before replacing.

Package Contents

Preparation: Identify and inspect all parts before beginning the installation.

Missing or damaged parts? Contact your original place of purchase.





Lock Screw



Outlet Box Screw x 2



D Wire Connector х3

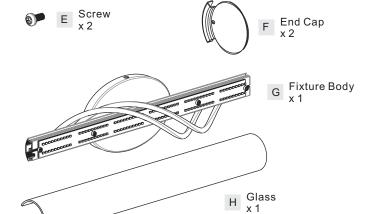


Table of **Contents**

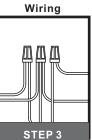




Crossbar



STEP 2



Fixture Body



