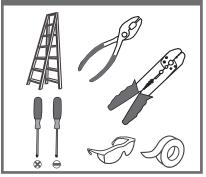


Installation Guide For Styles PCGI8528AB and PCGI8528C

Tools Required



LightSource

LED

$ig| \Delta$ Warnings and Cautions

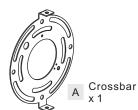
Turn off the electricity at the circuit breaker before installation. Consult a licensed electrician if in doubt about installation.

Package Contents

Preparation: Identify and inspect all parts before beginning the installation.

Missing or damaged parts? Contact your original place of purchase.





B Lock Screw



Outlet Box Screw



D Wire Connector

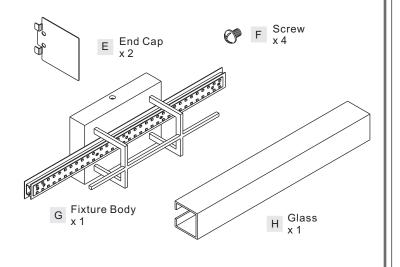
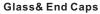
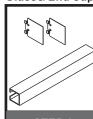


Table of Contents

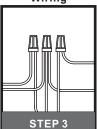




STEP 1 STEP

Crossbar

Wiring



Fixture Body

