

INSTALLATION GUIDE FOR IVG1614BRA, IVG1614MBK, IVG1616BRA and IVG1616MBK



SAFETY INFORMATION

Released Date: 2021-06-09

Please read and understand this entire manual before attempting to assemble, install or operate the product.

WARNING

 RISK OF ELECTRIC SHOCK - Before beginning installation, turn off electricity at the circuit breaker box or the main fuse box.

CAUTION

- For your safety, read instructions completely before beginning installation.
- If in doubt about electrical installation, consult a licensed electrician.

TOOLS REQUIRED











Ratings	120 ~ 277 Vac, 60Hz	
	Model No.	Wattage
	IVG1614BRA	19W
	IVG1614MBK	19W
	IVG1616BRA	25W
	IVG1616MBK	25W

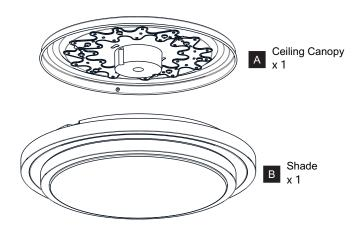
CARE AND MAINTENANCE

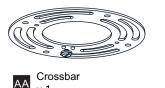
• Wipe clean using soft, dry cloth or static duster. Always avoid using harsh chemicals and abrasives to clean fixture as they may damage the finish.

If you need further assistance call Quoizel Customer Care at 1-800-645-3184 (9:00am - 5:00pm EST), or visit us on-line at www.quoizel.com.

PACKAGE CONTENTS

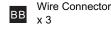
MOUNTING HARDWARE











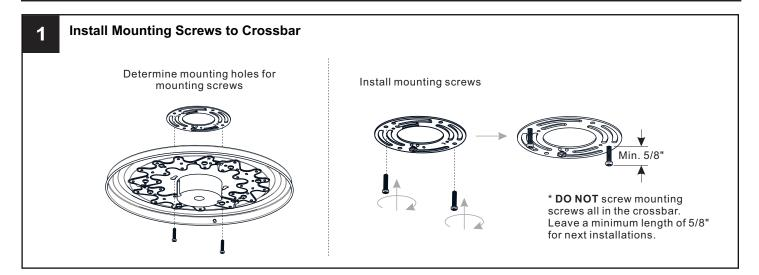


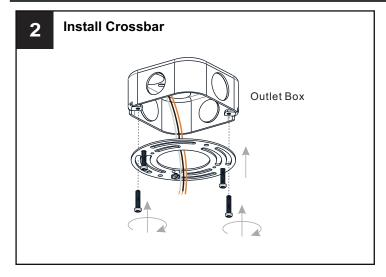


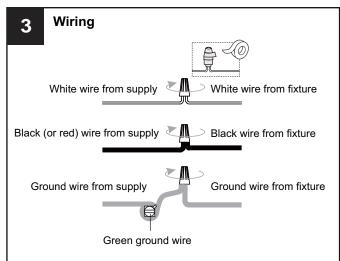
CC Outlet Box Screw

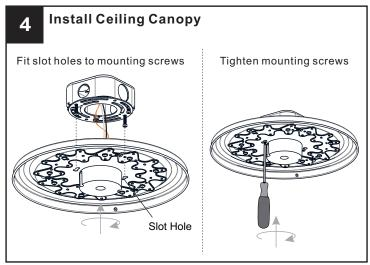
Mounting Screw

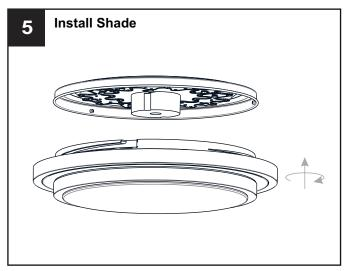
INSTALLATION











Your installation is now complete! Restore electricity and save this sheet for future reference.