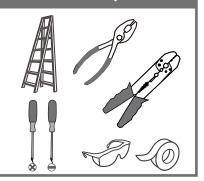


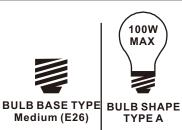
Installation Guide

For Styles ABR8628AB, ABR8628C and ABR8628MBK

Tools Required



Light Source



4BULBREQUIRED BULBNOTINCLUDED

$oldsymbol{\Delta}$ Warnings and Cautions

Turn off the electricity at the circuit breaker before installation. Consult a licensed electrician if in doubt about installation.

Turn off power to the fixture and allow the bulbs to cool before replacing.

Package Contents

Preparation: Identify and inspect all parts before beginning the installation.

Missing or damaged parts? Contact your original place of purchase.

PARTS BAG



Mounting Screw

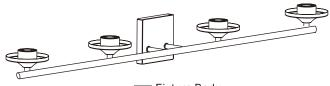


Outlet Box Screw



Inner B Backplate





Fixture Body

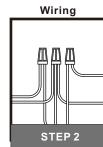


F Shade

Table of **Contents**



STEP 1



Fixture Body



Shade & Bulb



STEP 4

