

# INSTALLATION GUIDE FOR PCDZ136MBK and PCDZ136SGD

## A SAFETY INFORMATION

Released Date: 2022-03-16

Please read and understand this entire manual before attempting to assemble, install or operate the product.

WARNING
RISK OF ELECTRIC SHOCK - Before beginning installation, turn off electricity at the circuit breaker box or the main fuse box.

Ratings	120Vac, 60Hz	
	Model No.	Wattage
	PCDZ136MBK	32W
	PCDZ136SGD	32W

- CAUTION
  - For your safety, read instructions completely before beginning installation.
- If in doubt about electrical installation, consult a licensed electrician.

**TOOLS REQUIRED** 

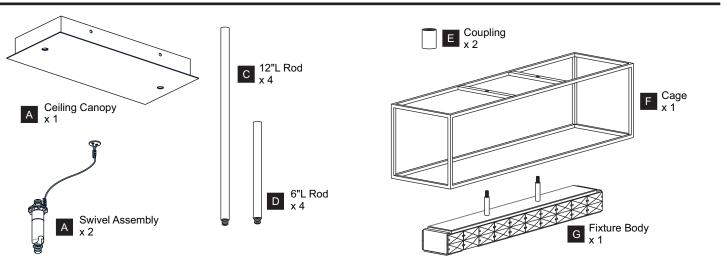


#### **CARE AND MAINTENANCE**

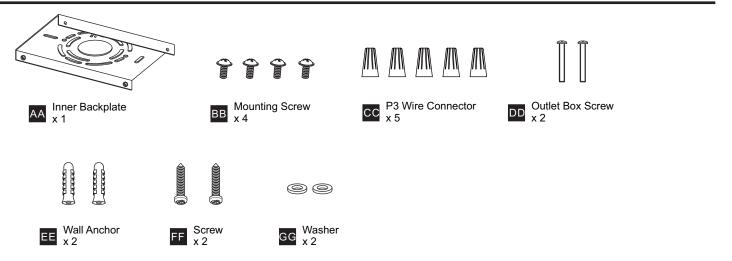
• Wipe clean using soft, dry cloth or static duster. Always avoid using harsh chemicals and abrasives to clean fixture as they may damage the finish.

If you need further assistance call Quoizel Customer Care at 1-800-645-3184 (9:00am - 5:00pm EST), or visit us on-line at www.quoizel.com.

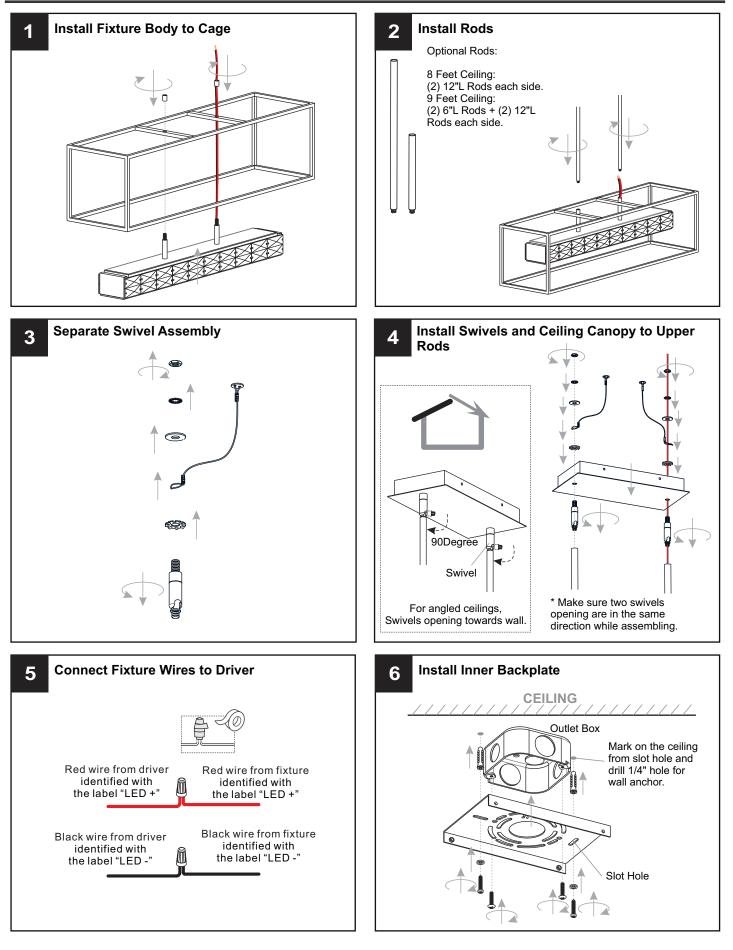
#### PACKAGE CONTENTS



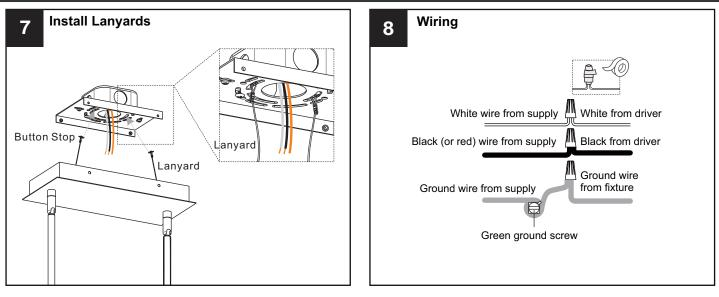
#### **MOUNTING HARDWARE**

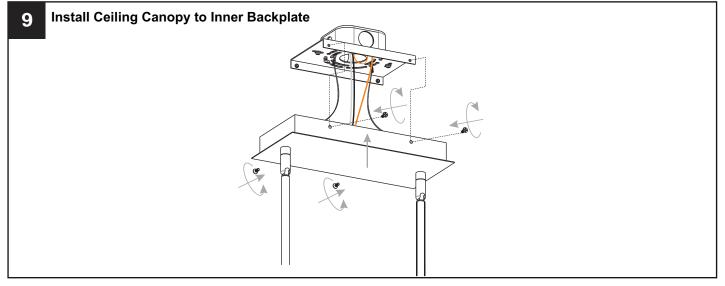


### INSTALLATION



### INSTALLATION





Your installation is now complete! Restore electricity and save this sheet for future reference.